

Actuator

704.060.6





https://www.eao.com/p/704.060.6

Your product:



704.060.6 Actuator

FRONT

| Front dimension: | Ø 29 mm |
|-----------------------|---------|
| Front form: | Round |
| Front bezel colour: | Grey |
| Front bezel material: | Plastic |

MOUNTING

| Design: | Raised |
|----------------|----------------|
| Mounting type: | Panel mounting |

OPERATING-/INDICATION PART

| Lens colour: | Blue |
|--------------------|-------------|
| Lens material: | Plastic |
| Lens illumination: | Illuminated |
| Lens shape: | Flush |
| Lens optics: | transparent |

ELECTRICAL CHARACTERISTICS

| Standards: | The switches comply with the "Standards for low-voltage switching devices" DIN EN 60947-1 |
|------------|-------------------------------------------------------------------------------------------|
| | |

MECHANICAL CHARACTERISTICS

Terminal:

Screw terminal

Switching action:

Maintained

| Mechanical lifetime: | ≤3 Mil. cycles of operation |
|----------------------|-----------------------------|
| Operating force: | 8 N |
| Operating Travel: | ca. 5.8 mm ± 0.2 mm |
| Weight: | 0.056 kg |

AMBIENT CONDITION

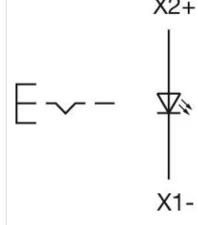
| IP Protection: | IP65 front side |
|------------------------|-----------------|
| Operating temperature: | – 40 °C + 55 °C |
| Storage temperature: | – 40 °C + 85 °C |

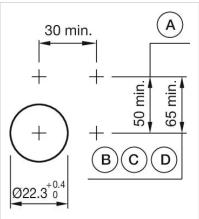
CERTIFICATE

| REACH: | REACH compliant |
|--------|-----------------|
| RoHS: | RoHS compliant |

OTHER

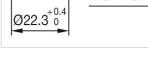
| Short Description: | Actuator, Ø 29 mm, Flush, Illuminated, Blue, Plastic, transparent, Round, Grey, Plastic, Maintained, Screw terminal |
|------------------------------------|---------------------------------------------------------------------------------------------------------------------------------|
| Housing colour: | Grey |
| Housing material: | Plastic |
| Hints: | Frontring with protective cover to be mounted with a torque of 0.4 Nm onto actuator,Max. 3 switching elements can be clipped on |
| max. number of switching elements: | 3 |
| Wiring diagrams: | |
| | X2+ |
| | T |



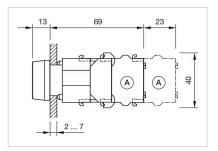


- A = Screw terminal

- B = Push-in terminal (PIT) C = Plug-in terminal 6.3 mm x 0.8 mm D = Double plug-in terminal 6.3 mm x 0.8
- mm



Dimension drawings:



A = Screw terminal